



A. General Information

Α0	Respondent Information (Not for Publication)			
	Name:	Amy Sonke		
	Title:	Data and Reporting Analyst		
	Office:	University Office of Institutional Analysis		
	Mailing Address:	P.O. Box 875304		
	City/State/Zip/Country:	Tempe, AZ 85287-5304		
	Phone:	480-965-2318		
	Fax:	480-965-1559		
	E-mail Address:	amy.sonke@asu.edu		
	Are your responses to the CDS posted for reference on your institution's Web site?	Yes No		
	If yes, please provide the URL of the corresponding Web puoia.asu.edu/common-data-set	age. 		
A 1	Address Information			
Δ'	Name of College/University:	Arizona State University Campus Immersion		
	Mailing Address:	Admissions Services Applicant Processing P.O. Box 871004		
	City/State/Zip/Country:	Tempe, AZ 85287-1004		
	Street Address (if different):	University Drive & Mill Avenue		
	City/State/Zip/Country:	Tempe, AZ 85287		
	Main Phone Number:	855-278-5080		
	WWW Home Page Address:	asu.edu		
	Admissions Phone Number:	480-965-7788		
	Admissions Toll-Free Phone Number:			
	,	Admissions Services Applicant Processing		
	Admissions Office Mailing Address:	P.O. Box 871004		
	City/State/Zip/Country:	Tempe, AZ 85287-1004		
	Admissions E-mail Address:	admissions@asu.edu		
	If there is a separate URL for your school's online application, please specify:			
	webapp4.asu.edu/uga admissionsapp/	on, please specify.		
	webapp4.asu.edu/uga adiffissiofisapp/			
	If you have a mailing address other than the above to whic	h applications should be sent, please provide:		
A2	Source of institutional control (Check only one):			
Х	Public			
_^	Private (nonprofit)			
	Proprietary			
А3	Classify your undergraduate institution:			
Х	Coeducational college			
	Men's college			
	Women's college			

CDS A Page 1

Common Data Set 2023-2024



A4 Academic year calendar:

Х	Semester	If your academic year has changed because of the COVID-
	Quarter	19 pandemic, please indicate as other below.
	Trimester	
	4-1-4	
	Continuous	
	Differs by program (describe):	
	leu (r. u.)	
	Other (describe):	
A5	Degrees offered by your institution:	
Т	Certificate	
	Diploma	
x	Associate	
<u> </u>	Transfer Associate	
	Terminal Associate	
X	Bachelor's	
	Postbachelor's certificate	
<u> </u>	Master's	
	Post-master's certificate	
—	Doctoral degree research/scholarship	
—	Doctoral degree – professional practice	
⊢ ^	Doctoral degree other	
	Inocroral degree orner	

A6 Diversity, Equity, and Inclusion

If you have a diversity, equity, and inclusion office or department, please provide the URL of the corresponding Web page:

cfo.asu.edu/AIC

CDS A Page 2



B. Enrollment and Persistence

B1 Institutional Enrollment - Men and Women

Provide numbers of students for each of the following categories as of the institution's official fall reporting date or as of October 15, 2023.

- Note: Report students formerly designated as "first professional" in the graduate cells.
- For information on reporting study abroad students please see: This Document at NCES.GOV
- If your institution collects and reports non-binary gender data, please use the "Another Gender" category.
- · In cases where gender information is not provided, please distribute across the two-binary categories.

Undergraduate Students: Full-Time	Men	Women	Another Gender
Degree-seeking, first-time first-year	7,123	6,864	
Other first-year, degree-seeking	778	571	
All other degree-seeking	22,507	21,708	
Total degree-seeking	30,408	29,143	
All other undergraduates enrolled in credit			
courses	86	70	
Total undergraduate full-time students	30,494	29,213	

Undergraduate Students: Part-Time	Men	Women	Another Gender
Degree-seeking, first-time first-year	53	62	
Other first-year, degree-seeking	130	102	
All other degree-seeking	2,605	1,895	
Total degree-seeking	2,788	2,059	
All other undergraduates enrolled in credit			
courses	296	324	
Total undergraduate part-time students	3,084	2,383	

Undergraduate Students: All	Men	Women	Another Gender
Total undergraduate students	33,578	31,596	

Graduate Students: Full-Time	Men	Women	Another Gender
Degree-seeking, first-time	2,726	2,022	
All other degree-seeking	3,760	2,686	
All other graduates enrolled in credit			
courses	44	26	
Total graduate full-time students	6,530	4,734	

Graduate Students:Part-Time	Men	Women	Another Gender
Degree-seeking, first-time	182	167	
All other degree-seeking	1,307	1,216	
All other graduates enrolled in credit			
courses	105	178	
Total graduate part-time students	1,594	1,561	

Graduate Students: All	Men	Women	Another Gender
Total graduate students	8,124	6,295	

All Students: Total	Men	Women	Another Gender
Total all students	41,702	37,891	

Total all undergraduates	65,174
Total all graduate	14,419
GRAND TOTAL ALL STUDENTS	79,593

Common Data Set 2023-2024



B2 Enrollment by Racial/Ethnic Category.

Provide numbers of undergraduate students for each of the following categories as of the institution's official fall reporting date or as of <u>October 15, 2023</u>.

- · Include international students only in the category "Nonresidents."
- · Complete the "Total Undergraduates" column only if you cannot provide data for the first two columns.
- Report as your institution reports to IPEDS: persons who are Hispanic should be reported only on the Hispanic line, not under any race, and persons who are non-Hispanic multi-racial should be reported only under "Two or more races."
- · New guidance from IPEDS for reporting aggregate data:

Racial/ethnic designations are requested only for United States citizens, residents, and other eligible non-citizens. Eligible non-citizens include all students who completed high school or a GED equivalency within the United States (including DACA and undocumented students) and who were not on an F-1 non-immigrant student visa at the time of high school graduation.

More information about other eligible (for financial aid purposes) non-citizens is available at https://studentaid.gov/understandaid/eligibility/requirements/non-us-citizens.

Nonresident - A person who is not a citizen or national of the United States and who is in this country on a student visa or temporary basis and does not have the right to remain indefinitely. Do not include DACA, undocumented, or other eligible noncitizens in this category.

NOTE - Nonresidents are to be reported separately, in the boxes provided, rather than included in any of the seven racial/ethnic categories or in race/ethnicity unknown.

	Degree-Seeking First-Time First Year	Degree-Seeking Undergraduates (include first-time first-year)	Total Undergraduates (both degree & non- degree-seeking)
Nonresidents	1,034	4,905	5,069
Hispanic/Latino	3,821	16,763	16,788
Black or African American, non-Hispanic	643	2,737	2,747
White, non-Hispanic	5,758	28,011	28,049
American Indian or Alaska Native, non-Hispanic	139	670	671
Asian, non-Hispanic	1,404	5,847	5,863
Native Hawaiian or other Pacific Islander, non-Hispanic	31	132	132
Two or more races, non-Hispanic	725	3,210	3,215
Race and/or ethnicity unknown	547	2,123	2,640
TOTAL	14,102	64,398	65,174

Persistence

B3 Number of degrees awarded by your institution from July 1, 2022, to June 30, 2023.

Certificate/diploma	1,290
Associate degrees	
Bachelor's degrees	15,108
Postbachelor's certificates	159
Master's degrees	5,025
Post-Master's certificates	9
Doctoral degrees – research/scholarship	604
Doctoral degrees – professional practice	259
Doctoral degrees – other	



B4-B21: Graduation Rates

The items in this section correspond to data elements collected by the IPEDS Web-based Data Collection System's Graduation Rate Survey (GRS).

• For complete instructions and definitions of data elements, see the IPEDS GRS Forms and Instructions for the 2023-2024 Survey. https://nces.ed.gov/ipeds/use-the-data/survey-components/9/graduation-rates

In the following section for bachelor's or equivalent programs, please disaggregate the Fall 2016 and Fall 2017 cohorts (formerly CDS B4-B11) into four groups:

- Students who received a Federal Pell Grant*
- · Recipients of a subsidized Stafford Loan who did not receive a Pell Grant
- · Students who did not receive either a Pell Grant or a subsidized Stafford Loan
- · Total (all students, regardless of Pell Grant or subsidized loan status)

*Students who received both a Federal Pell Grant and a subsidized Stafford Loan should be reported in the "Recipients of a Federal Pell Grant" column.

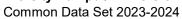
For each graduation rate grid below, the numbers in the first three columns for Questions A-G should sum to the cohort total in the fourth column (formerly CDS B4-B11).

For Bachelor's or Equivalent Programs

Please provide data for the Fall 2017 cohort if available. If Fall 2017 cohort data are not available, provide data for the Fall 2016 cohort.

Fall 2017 Cohort

		Recipients of a Federal Pell Grant	Recipients of a Subsidized Stafford Loan who did not receive a Pell Grant	Students who did not receive either a Pell Grant or a subsidized Stafford Loan	Total (sum of 3 columns to the left)
Α	Initial 2017 cohort of first-time, full-time, bachelor's (or equivalent) degree-seeking undergraduate students	3,871	1,329	6,063	11,263
В	Of the initial 2017 cohort, how many did not persist and did not graduate for the following reasons: • Deceased • Permanently Disabled • Armed Forces • Foreign Aid Service of the Federal Government • Official church missions • Report Total Allowable Exclusions	21	7	72	100
С	Final 2017 cohort, after adjusting for allowable exclusions	3,850	1,322	5,991	11,163
D	Of the initial 2017 cohort, how many completed the program in four years or less (by Aug. 31, 2021)	1,806	690	3,687	6,183
E	Of the initial 2017 cohort, how many completed the program in more than four years but in five years or less (after Aug. 31, 2021 and by Aug. 31, 2022)	411	142	689	1,242
F	Of the initial 2017 cohort, how many completed the program in more than five years but in six years or less (after Aug. 31, 2022 and by Aug. 31, 2023)	106	36	170	312





G

н

Total graduating within six years (sum of lines D, E, and F)	2,323	868	4,546	7,737
Six-year graduation rate for 2017 cohort (G divided by C)	60.3%	65.7%	75.9%	69.3%

Fall 2016 Cohort

		Recipients of a Federal Pell Grant	Recipients of a Subsidized Stafford Loan who did not receive a Pell Grant	Students who did not receive either a Pell Grant or a subsidized Stafford Loan	Total (sum of 3 columns to the left)
A	Initial 2016 cohort of first-time, full-time, bachelor's (or equivalent) degree-seeking undergraduate students	3,703	1,412	6,320	11,435
В	Of the initial 2016 cohort, how many did not persist and did not graduate for the following reasons: • Deceased • Permanently Disabled • Armed Forces • Foreign Aid Service of the Federal Government • Official church missions • Report Total Allowable Exclusions	28	4	45	77
С	Final 2016 cohort, after adjusting for allowable exclusions	3,675	1,408	6,275	11,358
D	Of the initial 2016 cohort, how many completed the program in four years or less (by Aug. 31, 2020)	1,701	712	3,713	6,126
E	Of the initial 2016 cohort, how many completed the program in more than four years but in five years or less (after Aug. 31, 2020 and by Aug. 31, 2021)	420	150	737	1,307
F	Of the initial 2016 cohort, how many completed the program in more than five years but in six years or less (after Aug. 31, 2021 and by Aug. 31, 2022)	133	50	179	362
G	Total graduating within six years (sum of lines D, E, and F)	2,254	912	4,629	7,795
н	Six-year graduation rate for 2016 cohort (G divided by C)	61.3%	64.8%	73.8%	68.6%



Common Data Set 2023-2024



B22. Retention Rates

Report for the cohort of all full-time, first-time bachelor's (or equivalent) degree-seeking undergraduate students who entered in Fall 2022 (or the preceding summer term).

- The initial cohort may be adjusted for students who departed for the following reasons:
- * Death
- * Permanent Disability
- * Service in the armed forces
- * Foreign aid service of the federal government
- * Official church missions
- * No other adjustments to the initial cohort should be made.
- **B22** For the cohort of all full-time bachelor's (or equivalent) degree-seeking undergraduate students who entered your institution as first-year students in Fall 2022 (or the preceding summer term), what percentage was enrolled at your institution as of the date your institution calculates its official enrollment in **Fall 2023**.

85.3%

Total students retained = students from the Fall 2022 cohort who are still enrolled as of Fall 2023 + students from Fall 2022 cohort who completed their bachelor's program as of Fall 2023.

(Students from the Fall 2022 cohort still enrolled as of Fall 2023 + Students from Fall 2022 cohort who completed their bachelor's program as of Fall 2023)/(Adjusted Fall 2022 cohort) *100

Note: The number of first-time students seeking a bachelor's degree (or equivalent) who attain a bachelor's degree (or equivalent) by their second fall term is expected to be zero or very small. In exceptional cases when a first-time student does satisfy all degree requirements including full credit completion (e.g., typically 120 credit hours) and is awarded a bachelor's degree (or equivalent) by their second fall term, they are to be considered "retained" for EF reporting purposes.



C. First-Time, First-Year Admission

C1-C2: Applications

- C1 First-time, first-year students: Provide the number of degree-seeking, first-time, first-year students who applied, were admitted, and enrolled (full- or part-time) in Fall 2023.
 - · Include early decision, early action, and students who began studies during summer in this cohort.
 - Applicants should include only those students who fulfilled the requirements for consideration for admission (i.e., who completed
 actionable applications) and who have been notified of one of the following actions: admission, non-admission, placement on
 waiting list, or application withdrawn (by applicant or institution).
 - · Since the total may include students who did not provide gender data, the detail need not sum to the total.
 - If your institution collects and reports non-binary gender data, please use the "Another Gender" category.
 - Note that recent high school graduates and other students without prior postsecondary experience will still be considered
 "first-time students" for fall enrollment reporting purposes even if they enrolled in the summer prior to fall enrollment.
 - Provide numbers of students for each of the following categories as of the institution's official fall reporting date or as of October 15, 2023.

First-Time, First-Year Student Applicants	Total
Total first-time, first-year men who applied	34,493
Total first-time, first-year women who applied	34,346
Total first-time, first-year another gender who applied	

First-Time, First-Year Student Admits	Total
Total first-time, first-year men who were admitted	30,814
Total first-time, first-year women who were admitted	31,269
Total first-time, first-year another gender who were admitted	

First-Time, First-Year Student Enrollees by Status	Total
Total full-time, first-time, first-year men who enrolled	7,122
Total part-time, first-time, first-year men who enrolled	53
Total full-time, first-time, first-year women who enrolled	6,864
Total part-time, first-time, first-year women who enrolled	62
Total full-time, first-time, first-year another gender who enrolled	
Total part-time, first-time, first-year another gender who enrolled	

If available, please provide residency breakdowns for total applicants, admits, and enrolled students: Fall 2023

First-Time, First-Year Stude	nt Applicants	In-State	Out-of-State	International	Total	
Total first-time, first-year who applied		18,369	42,473	7,998	68,840	
Total first-time, first-year who were adm	nitted	16,899	38,116	7,069	62,084	
Total first-time, first-year who enrolled		8,699	4,369	1,034	14,102	

C2 First-time, first-year wait-listed students

Students who met admission requirements but whose final admission was contingent on space availability

Do you have a policy of placing students on a waiting list?

Yes	No
	Х

If yes, please answer the questions below for Fall 2023 admissions:

WAITING LIST	TOTAL
Number of qualified applicants offered a place on waiting list:	
Number accepting a place on the waiting list:	
Number of wait-listed students admitted:	

Is your waiting list ranked?

If yes, do you release that information to students? Do you release that information to school counselors?

Yes	No



C3-C5: Admission Requirements

62	High school completion requirement					
C3						
	Check the appropriate box to identify your high school completion requirement for degree- seeking entering students:					
Х	High school diploma is required and GED is accepted					
	High school diploma is required and GED is not accepted					
	High school diploma or equivalent is not required	•				
	I ngh sonoor alploma or equivalent is not required	-				
C4	Does your institution require or recommend	a general college-preparato	ry program for degree-seeking s	students?		
X	Require	a gonerai comego proparato.	., program for acgree coming c			
	Recommend					
	Neither require nor recommend					
	'					
C5	Distribution of high school units required and required and/or recommended of all or most deg equivalent). If you use a different system for calc	ree-seeking students using C				
	equivalents. If you use a uniform system for our	Units	Units	1		
	Distribution of high school units	Required	Recommended			
	Total academic units	16		1		
	English	4		†		
	Mathematics	4	1	†		
	Science	3	1	†		
	Of these, units that must be lab	3		1		
	Foreign language	2		†		
	Social studies	1		†		
	History	1		1		
	Academic electives			1		
	Computer Science			1		
	Visual/Performing Arts			1		
	Other (specify):	1				
	Fine Arts or Career & Technical Ed			1		
	C6-C7: Basis for Selection					
C6	Do you have an open admission policy, under ware admitted without regard to academic record,	,	· ·	ED equivalency diplomas		
	Open admission policy as described above for a	Il students				
Ope	n admission policy as described above for most s	tudents, but-				
	selective admission for out-of-state students selective admission to some programs other (explain):					

Common Data Set 2023-2024



C7 Relative importance of each of the following academic and nonacademic factors in your first-time, first-year, degree-seeking general (not including programs with specific criteria) admissions decisions.

Academic	Very Important	Important	Considered	Not Considered
Rigor of secondary school record		Х		
Class rank		Х		
Academic GPA	X			
Standardized test scores			X	
Application Essay				X
Recommendation(s)				Х
Nonacademic	Very Important	Important	Considered	Not Considered
Interview				X
Extracurricular activities				X
Talent/ability				X
Character/personal qualities				Х
First generation				X
Alumni/ae relation				X
Geographical residence				X
State residency			Х	
Religious affiliation/commitment				Х
Volunteer work				Х
Work experience				X
Level of applicant's interest				Х

Please	e provide	additional	information	if the impo	ortance of	f any specif	ic academic	or nonaca	demic factors	differ by	academic
progra	am.										

C8: SAT and ACT Policies

Entrance exams

Does your institution make use of SAT or ACT scores in **admission** decisions for first-time, first-year, degree-seeking applicants?

Yes	<u>No</u>
x	

C8A If yes, place check marks in the appropriate boxes below to reflect your institution's policies for use in admission for Fall 2025.

Admission	Required to be considered for admission	Required for some	Recommended	Not required for admission, but considered if submitted	Not considered for admission, even if submitted
SAT or ACT				Х	
ACT Only					
SAT Only					

C8B Has been removed from the CDS.	
C8C Has been removed from the CDS.	
C8D In addition, does your institution use applicants' test scores for academic advising	?
X Yes No	
C8E Latest date by which SAT or ACT scores must be received for fall-term	1-Aug

C8F If necessary, use this space to clarify your test policies (e.g., if tests are recommended for some students, or if tests are not required of some students due to differences by academic program, student academic background, or if other examinations may be considered in lieu of the SAT and ACT):

CDS C	Page 10
5D3 C	raye it

Common Data Set 2023-2024



C8G	Please indicate	which tests	vour institution	uses for	placement (e.g.	state tests):

	SAI
Χ	ACT
Χ	AP
Χ	CLEP
Χ	Institutional Exam
	State Exam (specify):

C9-C12: First-time, first-year Profile

Provide information for ALL enrolled, degree-seeking, full-time and part-time, first-time, first-year students enrolled in Fall 2023, including students who began studies during summer, international students/nonresidents, and students admitted under special arrangements.

C9 Percent and number of first-time, first-year students enrolled in Fall 2023 who submitted national standardized (SAT/ACT) test scores.

- Include information for ALL enrolled, degree-seeking, first-time, first-year students who submitted test scores.
- Do not include partial test scores (e.g., mathematics scores but not critical reading for a category of students) or combine other standardized test results (such as TOEFL) in this item.
- Do not convert SAT scores to ACT scores and vice versa.
- If a student submitted multiple sets of scores for a single test, report this information according to how
 you use the data. For example:
- If you consider the highest scores from either submission, use the highest combination of scores (e.g., verbal from one submission, math from the other).
- If you average the scores, use the average to report the scores.

	Percent	Number
Submitting SAT Scores		
Submitting ACT Scores		

For each assessment listed below, report the score that represents the 25th percentile (the score that 25 percent of the first-time, first-year population scored at or below) and the 75th percentile score (the score that 25 percent scored at or above).

Assessment	25th Percentile	50th Percentile	75th Percentile
SAT Composite			
SAT Evidence-Based			
SAT Math			
ACT Composite			
ACT Math			
ACT English			
ACT Writing			
ACT Science			
ACT Reading			

Percent of first-time, first-year students with scores in each range:

Score Range	SAT Evidence-	SAT Math
700-800		
600-699		
500-599		
400-499		
300-399		
200-299		
Totals should = 100%		

Score Range	SAT Composite
1400-1600	
1200-1399	
1000-1199	



800-999	
600-799	
400-599	
Totals should = 100%	

Score Range	ACT Composite	ACT English	ACT Math	ACT Reading	ACT Science
30-36					
24-29					
18-23					
12-17					
6-11					
Below 6					
Totals should = 100%					

C10 Percent of all degree-seeking, first-time, first-year students who had high school class rank within each of the following ranges (report information for those students from whom you collected high school rank information)

Assessment	Percent	
Percent in top tenth of high school graduating class	28.0%	
Percent in top quarter of high school graduating class	57.2%	
Percent in top half of high school graduating class	85.9%	Top half +
Percent in bottom half of high school graduating class	14.1%	bottom half = 100%
Percent in bottom quarter of high school graduating class	2.5%	
Percent of total first-time, first-year (freshmen) students who		
submitted high school class rank:	57.6%	

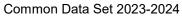
- C11 Percentage of all enrolled, degree-seeking, first-time, first-year students who had high school grade-point averages within each of the following ranges (using 4.0 scale).
 - * Report information only for those students from whom you collected high school GPA.
 - * If you are able to report GPA ranges separately for students that also submitted at least one test score versus those who did not submit a test score, please do so in the respective columns. If you are unable to report these data, please report the ranges for all students.

Score Range	Percent (Students who submitted scores)	Percent (Students who did not submit scores)	Percent (All enrolled students)
Percent who had GPA of 4.0	10.3%	7.5%	8.7%
Percent who had GPA between 3.75 and 3.99	33.6%	25.7%	29.1%
Percent who had GPA between 3.50 and 3.74	21.6%	23.3%	22.6%
Percent who had GPA between 3.25 and 3.49	14.8%	19.0%	17.2%
Percent who had GPA between 3.00 and 3.24	11.1%	15.2%	13.4%
Percent who had GPA between 2.50 and 2.99	7.3%	8.6%	8.1%
Percent who had GPA between 2.0 and 2.49	1.2%	0.6%	0.9%
Percent who had GPA between 1.0 and 1.99	0.1%	0.0%	0.1%
Percent who had GPA below 1.0	0.0%	0.0%	0.0%
Totals should = 100%	100.0%	100.0%	100.0%

C12 Average high school GPA of all degree-seeking, first-time, first-year students who submitted GPA:

Percent of total first-time, first-year students who submitted high school GPA:

3.54	
97.1%	





C13-C20: Admission Policies

C13	Application Fee If your institution has waived its application	fee for the Fal	l 2025 admissio	on cycle please	select no.	
		Yes	No			
	Does your institution have an application fee?	X]		
	Amount of application fee:	Residents: \$50); Nonresidents:	\$80; Internation	al: \$85	
		Yes	No			
	Can it be waived for applicants with financial	Х]		
	If you have an application fee and an on-line	application of	otion, please in	dicate policy fo	r students who	apply on-line:
Х	Same fee					
	Free					
	Reduced	Yes	No			
	Can on-line application fee be waived for		110	1		
	applicants with financial need?	X				
C14	Application closing data					
C14	Application closing date	Yes	No			
	Does your institution have an application closing date?		X			
	l Data	1				
	Application closing date (fall)	-				
	Priority Date 11/1]				
				Vaa	N	
C15	Are first-time, first-year students accepted for	r terms other	than the fall?	Yes	No	1
0.0	7 ao mot amo, mot your otauonto acceptou i		and the fam.	X		
C16	Notification to applicants of admission decis	sion sent (fill in	one only)			•
Х	On a rolling basis beginning 1-Aug					
	By (date):	-				
	Other:	_				
C17	Reply policy for admitted applicants (fill in on	e only)				
	Must reply by (date):	_				
	No set date					
X_	Must reply by May 1st or within two (2) weeks if Other:	notified thereaf	ter			
		-				
	Deadline for housing deposit (1-May Amount of housing deposit:	- -				
	Refundable if student does not enroll?					
	Yes, in full					
Х	Yes, in part					
]No					

No

Yes

Common Data Set 2023-2024



C18 Deferred admission

	If yes, maximum period of postponement: two (2) years		
C19	Early admission of high school students		
	Does your institution allow high school students to enroll as full-time, first-time, first-year students one year or more before high school graduation?	Yes	No X
C20	Common Application: Question removed from CDS. (Initiated during 2006-200)7 cycle)	
	C21-C22: Early Decision and Early Action Plans		
C21	Early Decision	Yes	No
	Does your institution offer an early decision plan (an admission plan that permits students to apply and be notified of an admission decision well in advance of the regular notification date and that asks students to commit to attending if accepted) for first-time, first-year applicants for fall enrollment?	100	Х
	If "yes," please complete the following: First or only early decision plan closing date First or only early decision plan notification date Other early decision plan closing date Other early decision plan notification date	l	
	For the Fall 2023 entering class: Number of early decision applications received by your Number of applicants admitted under early decision plan Please provide significant details about your early decision plan:		
C22	Early action	Yes	No
	Do you have a nonbinding early action plan whereby students are notified of an admission decision well in advance of the regular notification date but do not have to commit to attending your college?		х
	If "yes," please complete the following: Early action notification date		
		Yes	No
	Is your early action plan a "restrictive" plan under which you limit students from applying to other early plans?		

Does your institution allow students to postpone enrollment after admission?



D. Transfer Admission

D1-D2: Fall Applicants

D1 Does your institution enroll transfer students? (If no, please skip to Section E)

If yes, may transfer students earn advanced standing credit by transferring credits earned from course work completed at other colleges/universities?

Yes	No
Х	
Х	

D2 Provide the number of students who applied, were admitted, and enrolled as degree-seeking transfer students in <u>Fall 2023.</u>

If your institution collects and reports non-binary gender data, please use the "Another Gender" category.

Transfer Admission	Applicants	Admitted Applicants	Enrolled Applicants
Men	4,217	3,702	1,961
Women	3,710	3,362	1,838
Another Gender			
Total	7,927	7,064	3,799

D3-D11: Application for Admission

D3 Indicate terms for which transfers may enroll:

Χ	Fall
	Winter
X	Spring
X	Summer

D4 Must a transfer applicant have a minimum number of credits completed or else must apply as an entering freshman?

If yes, what is the minimum number of credits and the unit of measure?

Yes	No
Х	

13 semester credits

D5 Indicate all items required of transfer students to apply for admission:

Requirements	Required of All	Recommended of All	Recommended of Some	Required of Some	Not Required
High school transcript				Х	
College transcript(s)	Х				
Essay or personal					Х
Interview					Х
Standardized test scores					Х
Statement of good standing from prior institution(s)					Х

D6	If a minimum high school grade point average is required of
	transfer applicants, specify (on a 4.0 scale):

D7 If a minimum college grade point average is required of transfer applicants, specify (on a 4.0 scale):

Residents: 2.0 Nonresidents: 2.5

D8 List any other application requirements specific to transfer applicants: admission.asu.edu/transfer/apply

CDS D Page 15

Common Data Set 2023-2024



D9 List application priority, closing, notification, and candidate reply dates for transfer students. If applications are reviewed on a continuous or rolling basis, place a check mark in the "Rolling admission" column.

D9	Term	Priority Date	Closing Date	Notification Date	Reply Date	Rolling Admission
D9	Fall	2/1				X
D9	Winter					
D9	Spring	10/1				Х
D9	Summer					Х

D10	Does an open	admission	policy,	if reported,	apply to
	transfer studer	nts?			

Yes	No
	Х

D11 Describe additional requirements for transfer admission, if applicable:

D12-D17: Transfer Credit Policies

- **D12** Report the lowest grade earned for any course that may be transferred for credit:
- **D13** Maximum number of credits or courses that may be transferred from a two-year institution:

Number	Unit Type
64	Semester
04	Hours

D14 Maximum number of credits or courses that may be transferred from a four-year institution:

Number	Unit Type
unlimited	Semester
uriiiriiteu	Hours

D15 Minimum number of credits that transfers must complete at your institution to earn an associate degree:

15

D16 Minimum number of credits that transfers must complete at your institution to earn a bachelor's degree:

30

D17 Describe other transfer credit policies:

D18-D22: Military Service Transfer Credit Policies

D18 Does your institution accept the following military/veteran transfer credits:

American Council on Education (ACE)
College Level Examination Program (CLEP)
DANTES Subject Standardized Tests (DSST)

Yes	No
Х	
Х	
X	

D19 Maximum number of credits or courses that may be transferred based on military education evaluated by the American Council on Education (ACE):

Number	Unit Type

D20 Maximum number of credits or courses that may be transferred based on Department of Defense supported prior learning assessments (College Level Examination Program (CLEP) or DANTES Subject Standardized Tests

Number	Unit Type
60	Semester Hours

D21 Are the military/veteran credit transfer policies published on your website?

Yes	No
Х	

If yes, please provide the URL where the policy can be located: admission.asu.edu/transfer/transferring-credits

D22 Describe other military/veteran transfer credit policies unique to your institution:

CDS D Page 16



E. Academic Offerings and Policies

E1 Special study options: Identify those programs available at your institution. Refer to the glossary for definitions.

Χ	Accelerated program
	Comprehensive transition and postsecondary program for students with intellectual disabilities
	Cross-registration
Χ	Distance learning
Χ	Double major
Χ	Dual enrollment
Χ	English as a Second Language (ESL)
	Exchange student program (domestic)
	External degree program
Χ	Honors Program
Χ	Independent study
Χ	Internships
Χ	Liberal arts/career combination
Χ	Student-designed major
Χ	Study abroad
Χ	Teacher certification program
Χ	Undergraduate Research
	Weekend college
Х	Other (specify):

Students on Arizona State University's campuses enjoy a variety of academic programs and opportunities to enhance their learning. ASU is home to the first school entirely dedicated to undergraduate and graduate degrees and research in sustainability. Students are becoming explorers through Dreamscape Learn, a virtual-reality-based experience that puts them in the middle of a story and increases how much they learn and retain; engineering students work in labs such as the ASU Startup Labs, which are filled with equipment such as 3-D printers, laser cutters, CNC routers and more. Students also have opportunities to participate in pioneering research in the Biodesign Institute and other centers, perform in the Frank Lloyd Wright-designed ASU Gammage, pursue entrepreneurial interests through the J. Orin Edson Entrepreneurship + Innovation Institute, or become involved in the critical semiconductor industry. The Julie Ann Wrigley Global Futures Laboratory is where students can help make meaningful contributions to ensuring a habitable planet. Students in the journalism program produce and broadcast their own televised nightly newscast in an on-campus, state-of-the-art newsroom as part of the Phoenix PBS channel. Nursing students work at the Health Futures Center — a collaboration with Mayo Clinic — as well as at nearby hospitals, gaining practical experience as they help heal patients. ASU is home to the internationally renowned Thunderbird School of Global Management, which has been producing global management leaders for more than 70 years, as well as home to the first undergraduate degree to be offered by Thunderbird School of Global Management. Students in the aviation and air traffic control programs hone their flying skills in on-campus flight simulators and log flight hours at the Phoenix-Mesa Gateway Airport. Forensic science majors get their hands dirty by evaluating and processing simulated crime scenes. Other programs in business, health, integrative sciences and arts, law, public service, and teacher education can also be found on the campuses. ASU is also home to Barrett, The Honors College, which was called the "gold standard" of the nation's honors colleges by The New York Times. All students can take on an internship in their field of study, as well as have the opportunity to study abroad in one of 65 countries. Choices such as concurrent degree programs, accelerated degree options, and the selection of 7.5- or 15-week semesters enable students to customize their college experience to exactly what they want it to be.

E2 Has been removed from the CDS.

CDS E Page 17

Common Data Set 2023-2024



E3 Areas in which all or most students are required to complete some course work prior to graduation:

Χ	Arts/fine arts
Х	Computer literacy
Х	English (including composition)
	Foreign languages
Х	History
Х	Humanities
	Intensive writing
Χ	Mathematics
	Philosophy
	Physical Education
Х	Sciences (biological or physical)
Х	Social science
X	Other (describe):

To receive a bachelor's degree from Arizona State University, students must have a minimum cumulative grade point average of 2.00 (though some programs may require a higher GPA) and a minimum total of 120 credit hours, including a minimum of 45 hours of upper-division coursework. The number of hours in the major varies by degree program, and some programs may require more upper-division work. All students must complete at least 35 credit hours of approved General Studies coursework, as well as satisfactorily complete both ENG 101 and ENG 102 or ENG 105. General studies requirements include coursework in humanities, arts and design; social and behavioral sciences; natural sciences; mathematics and quantitative reasoning; sustainability; American Institutions and civic engagement; and global awareness.

CDS E Page 18



F. Student Life

F1 Percentages of first-time, first-year (freshman) degree-seeking students and degree-seeking undergraduates enrolled in Fall 2023 who fit the following categories:

	First-time, First-Year Students	Undergraduates
Percent who are from out of state (exclude international/nonresidents from the numerator and denominator)	33.4%	28.3%
Percent of men who join fraternities		7.4%
Percent of women who join sororities		10.5%
Percent who live in college-owned, -operated, or -affiliated housing	69.6%	22.9%
Percent who live off campus or commute	30.4%	77.1%
Percent of students age 25 and older	0.3%	7.7%
Average age of full-time students	18	20
Average age of all students (full- and part-time)	18	21

F2 Activities offered. Identify those programs

Х	Campus Ministries
Х	Choral groups
X	Concert band
X	Dance
X	Drama/theater
X	International Student Organization
Х	Jazz band
Х	Literary magazine
Χ	Marching band
Χ	Model UN
Χ	Music ensembles
Х	Musical theater
Х	Opera
	Pep band
Х	Radio station
Χ	Student government
Χ	Student newspaper
Х	Student-run film society
X	Symphony orchestra
Х	Television station
	Yearbook

F3 ROTC (program offered in cooperation with Reserve Officers' Training Corps)

Programs	Marine Option (for Naval ROTC)	On Campus	At Cooperating Institution	Name of Cooperating Institution
Army ROTC is offered:		X		
Naval ROTC is offered:	X	X		
Air Force ROTC is offered:		Χ		

CDS F Page 19

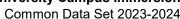
Common Data Set 2023-2024



F4 Housing: Check all types of college-owned, -operated, or -affiliated housing available for undergraduates at your institution.

Х	Coed dorms
	Men's dorms
	Women's dorms
	Apartments for married students
Х	Apartments for single students
Х	Special housing for disabled students
	Special housing for international students
Х	Fraternity/sorority housing
	Cooperative housing
Х	Theme housing
	Wellness housing
Х	Living Learning Communities
Х	Other housing options (specify):
	Honors housing and first-year housing. All international students live among domestic students.

CDS F Page 20





G. Annual Expenses

G0 Please provide the URL of your institution's net price calculator: students.asu.edu/financialaid/net-price

Provide 2024-2025 academic year costs of attendance for the following categories that are applicable to your institution.

X Check here if your institution's 2024-2025 academic year costs of attendance are not available at this time and provide an approximate date (i.e., month/day) when your institution's final 2024-2025 academic year costs of attendance will be available:

7/1/2024

G1 Undergraduate full-time tuition, required fees, food and housing

List the typical tuition, required fees, and food and housing for a full-time undergraduate student for the FULL 2024-2025 academic year. (30 semester hours or 45 quarter hours for institutions that derive annual tuition by multiplying credit hour cost by number of credits). NOTE: All figures below reflect 2023-2024 costs.

- A full academic year refers to the period of time generally extending from September to June; usually equated to two semesters, two trimesters, three quarters, or the period covered by a four-one-four plan.
- · Food and housing is defined as double occupancy and 19 meals per week or the maximum meal plan.
- Required fees include only charges that all full-time students must pay that are **not** included in tuition (e.g., registration, health, or activity fees.)
- Do not include optional fees (e.g., parking, laboratory use).

G1	PRIVATE INSTITUTIONS	First-Year	Undergraduates
	Tuition:		

PUBLIC INSTITUTIONS	First-Year	Undergraduates
Tuition: In-district:	\$11,308	\$11,308
Tuition: In-state (out-of-district):	\$11,308	\$11,308
Tuition: Out-of-state:	\$31,450	\$31,450
Tuition: Non-resident:	\$34,398	\$34,398
FOR ALL INSTITUTIONS	First-Year	Undergraduates
Required Fees:	\$743	\$743
Food and housing (on-campus):	\$16,091	\$16,091
Housing Only (on-campus):	\$9,458	\$9,458
Food Only (on-campus meal plan):	\$6,633	\$6,633

Comprehensive tuition and food and housing fee (if your college cannot provide separate tuition and food and housing fees):

Other:

- **G2** Number of credits per term a student can take for the stated full-time tuition.
- G3 Do tuition and fees vary by year of study (e.g., sophomore, junior, senior)?
- G4 Do tuition and fees vary by undergraduate instructional program?

If yes, what percentage of full-time undergraduates pay more than the tuition and fees reported in G1?

Minimum	Maximum
Resident: 7	
Nonresident: 12	

Yes	No
	X
×	

CDS G Page 21

Common Data Set 2023-2024



G5 Provide the estimated expenses for a typical full-time undergraduate student:

	Residents	Commuters	Commuters
	(living on campus)	(living at home)	(not living at home)
Books and supplies:	\$1,320	\$1,320	\$1,320
Housing only:	Not Applicable	Not Applicable	\$8,438
Food only:	Not Applicable	\$1,920	\$5,494
Food and housing total*	Not Applicable	Not Applicable	
Transportation:	\$1,536	\$2,782	\$2,782
Other expenses:	\$2,272	\$2,272	\$2,272

^{*} If your college cannot provide separate food and housing figures for commuters not living at home

G6 Undergraduate per-credit-hour charges (tuition only):

	37
PRIVATE INSTITUTIONS:	
PUBLIC INSTITUTIONS:	
In-district:	\$808
In-state (out-of-district):	\$808
Out-of-state:	\$1,310
NONRESIDENTS:	\$1,433

CDS G Page 22



H. Financial Aid

Please refer to the following financial aid definitions when completing Section H.

Awarded aid: The dollar amounts offered to financial aid applicants.

Financial aid applicant: Any applicant who submits any one of the institutionally required financial aid applications/forms, such as the FAFSA.

Indebtedness: Aggregate dollar amount borrowed through any loan program (federal, state, subsidized, unsubsidized, private, etc.; excluding parent loans) while the student was enrolled at an institution. Student loans co-signed by a parent are assumed to be the responsibility of the student and **should** be included.

Institutional scholarships and grants: Endowed scholarships, annual gifts and tuition funded grants for which the institution determines the recipient.

Financial need: As determined by your institution using the federal methodology and/or your institution's own standards.

Need-based aid: College-funded or college-administered award from institutional, state, federal, or other sources for which a student must have financial need to qualify. This includes both institutional and non-institutional student aid (grants, jobs, and loans).

Need-based scholarship or grant aid: Scholarships and grants from institutional, state, federal, or other sources for which a student must have financial need to qualify.

Need-based self-help aid: Loans and jobs from institutional, state, federal, or other sources for which a student must demonstrate financial need to qualify.

Non-need-based scholarship or grant aid: Scholarships and grants, gifts, or merit-based aid from institutional, state, federal, or other sources (including unrestricted funds or gifts and endowment income) awarded solely on the basis of academic achievement, merit, or any other non-need-based reason. When reporting questions H1 and H2, non-need-based aid that is used to meet need should be counted as need-based aid.

Note: Suggested order of precedence for counting non-need money as need-based:

- Non-need institutional grants
 Non-need outside grants
 Non-need tuition waivers
 Non-need athletic awards
 Non-need parent loans
- 4. Non-need federal grants 9. Non-need work
- 5. Non-need state grants

Non-need-based self-help aid: Loans and jobs from institutional, state, or other sources for which a student need not demonstrate financial need to qualify.

Private student loans: A nonfederal loan made by a lender such as a bank, credit union or private lender used to pay for up to the annual cost of education, less any financial aid received.

External scholarships and grants: Scholarships and grants received from outside (private) sources that students bring with them (e.g., Kiwanis, National Merit scholarships). The institution may process paperwork to receive the dollars, but it has no role in determining the recipient or the dollar amount awarded.

Work study and employment: Federal and state work study aid, and any employment packaged by your institution in financial aid awards.

DO NOT INCLUDE ANY AID RELATED TO THE CARES ACT OR UNIQUE THE COVID-19 PANDEMIC



Common Data Set 2023-2024

Aid Awarded to Enrolled Undergraduates

- H1 Enter total dollar amounts awarded to enrolled full-time and less than full-time degree-seeking undergraduates (using the same cohort reported in CDS Question B1, "total degree-seeking" undergraduates) in the following categories.
 - If the data being reported are final figures for the 2022-2023 academic year (see the next item below), use the 2022-2023 academic year's CDS Question B1 cohort.
 - Include aid awarded to international students (i.e., those not qualifying for federal aid).
 - Aid that is non-need-based but that was used to meet need should be reported in the need-based aid column.
 - For a suggested order of precedence in assigning categories of aid to cover need, see the entry for "non-need-based scholarship or grant aid" on the last page of the definitions section.
 - Do NOT include any aid related to the CARES Act or unique to the COVID-19 pandemic.

	2023-2024	2022-2023
	Estimated	Final
Indicate the academic year for which data are reported for items H1, H2, H2A , and H6 below:		Х
Which needs-analysis methodology does your institution use in awarding insti	tutional aid? (Formerly	H3)

X Federal methodology (FM)

Х	Federal methodology (FM)
	Institutional methodology (IM)
	Both FM and IM

	Need-based	Non-need-based
	(Include non-need-	(Exclude non-need-
	based aid use to meet	based aid use to meet
Aid Awarded	need.)	need.)
Scholarships/Grants	,	,
Federal	\$127,630,281	\$6,288,502
State all states, not only the state in which your institution is located	\$17,645,448	\$4,018,430
Institutional: Endowed scholarships, annual gifts and tuition funded grants,		
awarded by the college, excluding athletic aid and tuition waivers (which are		
reported below).	\$208,190,424	\$189,635,299
Scholarships/grants from external sources (e.g. Kiwanis, National Merit)		
not awarded by the college	\$23,019,914	\$43,105,470
Total Scholarships/Grants	\$376,486,067	\$243,047,701
Self-Help		
Student loans from all sources (excluding parent loans)	\$105,111,532	\$74,910,992
Federal Work-Study	\$6,627,757	
State and other (e.g., institutional) work-study/employment (Note: Excludes		
Federal Work-Study captured above.)	\$4,177,112	\$17,569,237
Total Self-Help	\$115,916,401	\$92,480,229
Parent Loans	\$56,043,779	\$87,967,185
Tuition Waivers		
Note: Reporting is optional. Report tuition waivers in this row if you choose to		
report them. Do not report tuition waivers elsewhere.	\$3,274,253	\$7,816,669
Athletic Awards	\$3,022,061	\$9,149,293



- **H2 Number of Enrolled Students Awarded Aid:** List the number of degree-seeking full-time and less-than-full-time undergraduates who applied for and were awarded financial aid from any source.
 - Aid that is non-need-based but that was used to meet need should be counted as need-based aid.
 - Numbers should reflect the cohort awarded the dollars reported in H1.
 - In the chart below, students may be counted in more than one row, and full-time freshmen should also be counted as full-time undergraduates.
 - Do NOT include any aid related to the CARES Act or unique to the COVID-19 pandemic.

	Number of Enrolled Students Awarded Aid	Full-time First-time First-year	Full-time Undergrad (Incl. Fresh)	Less Than Full-time Undergrad
	Number of degree-seeking undergraduate students (CDS Item B1 if reporting on Fall 2023 cohort)	14,980	59,765	5,013
	Number of students in line a who applied for need-based financial aid	12,256	42,091	2,643
С	Number of students in line b who were determined to have financial need	7,995	30,769	2,213
D	Number of students in line c who were awarded any financial aid	7,995	30,769	2,213
	Number of students in line d who were awarded any need-based scholarship or grant aid	7,720	28,559	1,812
	Number of students in line d who were awarded any need-based self-help aid	3,182	14,351	1,315
	Number of students in line d who were awarded any non-need-based scholarship or grant aid	962	3,401	75
Н	Number of students in line d whose need was fully met (exclude PLUS loans, unsubsidized loans, and private alternative loans)	1,360	5,447	237
I	On average, the percentage of need that was met of students who were awarded any need-based aid. Exclude any aid that was awarded in excess of need as well as any resources that were awarded to replace EFC (PLUS loans, unsubsidized loans, and private alternative loans)	62%	61%	43%
J	The average financial aid package of those in line d. Exclude any resources that were awarded to replace EFC (PLUS loans, unsubsidized loans, and private alternative loans)	\$ 17,008	\$ 16,372	\$ 9,134
ĸ	Average need-based scholarship and grant award of those in line e	\$ 13,657	\$ 12,799	\$ 6,054
L	Average need-based self-help award (<u>excluding PLUS</u> <u>loans</u> , <u>unsubsidized loans</u> , <u>and private alternative</u> <u>loans</u>) of those in line f	\$ 3,345	\$ 4,348	\$ 4,628
М	Average need-based loan (<u>excluding PLUS loans</u> , <u>unsubsidized loans</u> , <u>and private alternative loans</u>) of those in line f who were awarded a need-based loan	\$ 3,194	\$ 4,116	\$ 4,451

Common Data Set 2023-2024



- **H2A** Number of Enrolled Students Awarded Non-need-based Scholarships and Grants: List the number of degree-seeking full-time and less-than-full-time undergraduates who had no financial need and who were awarded institutional non-need-based scholarship or grant aid.
 - Numbers should reflect the cohort awarded the dollars reported in H1.
 - In the chart below, students may be counted in more than one row, and full-time freshmen should also be counted as full-time undergraduates.
 - Do NOT include any aid related to the CARES Act or unique to the COVID-19 pandemic.

	Number of Enrolled Students Awarded Non-need- based Scholarships and Grants	Full-time First-time First-year	Full-time Undergrad (Incl. Fresh.)	Less Than Full-time Undergrad
N	Number of students in line a who had no financial need and who were awarded institutional non-need-based scholarship or grant aid (exclude those who were awarded athletic awards and tuition benefits)	5,642	18,179	204
0	Average dollar amount of institutional non-need-based scholarship and grant aid awarded to students in line n	\$ 9,178	\$ 9,545	\$ 7,851
Р	Number of students in line a who were awarded an institutional non-need-based athletic scholarship or grant	58	356	3
Q	Average dollar amount of institutional non-need-based athletic scholarships and grants awarded to students in line p	\$28,028	\$ 25,672	\$ 3,374

Note: These are the graduates and loan types to include and exclude in order to fill out CDS H4 and H5. Include:

- 2023 undergraduate class: all students who started at your institution as first-time students and received a bachelor's degree between July 1, 2022 and June 30, 2023.
- Only loans made to students who borrowed while enrolled at your institution.
- Co-signed loans.

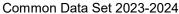
Exclude:

- · Students who transferred in.
- · Money borrowed at other institutions.
- Parent loans
- Students who did not graduate or who graduated with another degree or certificate (but no bachelor's degree).
- Any aid related to the CARE Act or unique the COVID-19 pandemic.

H4	Provide the number of students in the 2023 undergraduate class who started at your
	institution as first-time students and received a bachelor's degree between July 1, 2022 and
	June 30, 2023. Exclude students who transferred into your institution.

9,482	







H5. Number and percent of students in class (defined in H4 above) borrowing from federal, non-federal, and any loan sources, and the average (or mean) amount borrowed.

- The "Average per-undergraduate-borrower cumulative principal borrowed," is designed to provide better information about student borrowing from federal and nonfederal (institutional, state, commercial) sources.
- The numbers, percentages, and averages for each row should be based only on the loan source specified for the particular row. For example, the federal loans average (row b) should only be the cumulative average of federal loans and the private loans average (row e) should only be the cumulative average of private loans.

Source/Type of Loan		Number in the class (defined in H4 above) who borrowed from the types of loans specified in the first column	Percent of the class (defined above) who borrowed from the types of loans specified in the first column (nearest 1%)	borrower cumulative principal borrowed from the types of loans specified in	
А	Any loan program: Federal Perkins, Federal Stafford Subsidized and Unsubsidized, institutional, state, private loans that your institution is aware of, etc. Include both Federal Direct Student Loans and Federal Family Education Loans.	3,773	40%	\$24,336	
В	Federal loan programs: Federal Perkins, Federal Stafford Subsidized and Unsubsidized. Include both Federal Direct Student Loans and Federal Family Education Loans.	3,635	38%	\$17,516	
С	Institutional loan programs.				
D	State loan programs.				
Е	Private student loans made by a bank or lender.	662	7%	\$42,521	

Aid to Undergraduate Degree-seeking Nonresidents

Report numbers and dollar amounts for the same academic year checked in item H1

Н6	Indicate your institution's policy regarding institutional scholarship and grant aid for undergraduate de nonresidents:	gree-seeking		
X	Institutional need-based scholarship or grant aid is available Institutional non-need-based scholarship or grant aid is available Institutional scholarship or grant aid is not available			
	If institutional financial aid is available for undergraduate degree-seeking nonresidents, provide the number of undergraduate degree-seeking nonresidents who were awarded need-based or nonneed-based aid:			
	Average dollar amount of institutional financial aid awarded to undergraduate degree-seeking nonresidents:	\$12,182		
	Total dollar amount of institutional financial aid awarded to undergraduate degree-seeking nonresidents:	\$30,699,405		
Н7	Check off all financial aid forms nonresident first-year financial aid applicants must submit:			
X	Institution's own financial aid form CSS Profile Other (specify): ASU Estimate of Expenses and Financial Guarantee			





Process for First-Year Students

Н8	Check off all financial aid forms domestic first-year financial aid applicants must submit:
X	FAFSA Institution's own financial aid form CSS Profile State aid form Business/Farm Supplement
	Other (specify):
Н9	Indicate filing dates for first-year students: Priority date for filing required financial aid forms: 15-Jan
	Deadline for filing required financial aid forms:
	X No deadline for filing required forms (applications processed on a rolling basis)
H10	Indicate notification dates for first-year students (answer a or b):
	a) Students notified on or about (date):
H11	b) Students notified on a rolling basis: X Yes No If yes, starting date: 1-Dec Indicate reply dates:
	Students must reply by (date): or within weeks of notification.
	Types of Aid Available Please check off all types of aid available to undergraduates at your institution:
H12	Loans
X X X X X X	Direct Subsidized Stafford Loans Direct Unsubsidized Stafford Loans Direct PLUS Loans Federal Perkins Loans Federal Nursing Loans State Loans College/university loans from institutional funds Other (specify): Private loans from endowment funds
H13	Need Based Scholarships and Grants
X X X X X X	Federal Pell SEOG State scholarships/grants Private scholarships College/university scholarship or grant aid from institutional funds United Negro College Fund Federal Nursing Scholarship Other (specify):

Common Data Set 2023-2024



H14 Check off criteria used in awarding institutional aid. Check all that apply.

	Non-Need Based	Need-Based
Academics	X	Χ
Alumni affiliation		
Art	X	
Athletics	X	
Job skills		
ROTC		
Leadership	X	
Minority status		
Music/drama	X	
Religious affiliation		
State/district residency	X	Χ

H15

If your institution has recently implemented any major financial aid policy, program, or initiative to make your institution more affordable to incoming students such as replacing loans with grants, or waiving costs for families below a certain income level please provide details below:

ASU has many financial aid options. Financial support is available in the form of scholarships, grants, federal work-study, loans and outside resources. Almost everyone, regardless of income, can qualify for some form of financial aid. More than 80 percent of all ASU students receive some form of financial assistance every year. The university, in partnership with the ASU Foundation for a New American University, along with alumni, civic groups, private foundations, individuals, and federal and state governments, remains committed to helping our students reach their educational goals. In recent years, ASU has made unprecedented increases in the amount of university gift assistance awarded to our students. The Barack Obama Scholars Program assists select Arizona students from families with low income levels. By combining gift aid (i.e., Pell Grants, SEOG, ASU Grants, University Grants, LEAP, and scholarships) from federal, state, private, and institutional sources with Federal Work-Study, ASU will cover students' estimated direct costs of attending ASU (minus the Expected Family Contribution as determined by the FAFSA) for up to eight full-time, consecutive fall and spring semesters. ASU launched the innovative Scholarship Maintenance Plan, which allows for students on merit scholarship who are close to but did not meet the academic standards for scholarship renewal, to receive a portion of their scholarship for the next year. This allows the student a chance to improve their performance with the goal of returning the student to his/her initial scholarship award level the year after. Most recently, the State of Arizona launched a state financial aid program to make college affordable and accessible for Arizona students from low income families. The Arizona Promise Program provides financial assistance for Pell Grant recipients up to the cost of resident tuition, mandatory fees and program fees after other scholarships and grants for up to four years for qualifying Arizona high school graduates.

Are these policies related to the COVID-19 pandemic?	
Yes X No	



I. Instructional Faculty and Class Size

I-1. Please report the number of instructional faculty members in each category for Fall 2023. Include faculty who are on your institution's payroll on the census date your institution uses for IPEDS/AAUP.

The following definition of full-time instructional faculty is used by the American Association of University Professors (AAUP) in its annual Faculty Compensation Survey (the part time definitions are not used by AAUP). Instructional Faculty is defined as those members of the instructional-research staff whose major regular assignment is instruction, including those with released time for research. Use the chart below to determine inclusions and exclusions:

		Full-time	Part-time
А	Instructional faculty in preclinical and clinical medicine, faculty who are not paid (e.g., those who donate their services or are in the military), or research-only faculty, post-doctoral fellows, or pre-doctoral fellows	Exclude	Include only if they teach one or more non-clinical credit courses
В	Administrative officers with titles such as dean of students, librarian, registrar, coach, and the like, even though they may devote part of their time to classroom instruction and may have faculty status	Exclude	Include if they teach one or more non-clinical credit courses
С	Other administrators/staff who teach one or more non-clinical credit courses even though they do not have faculty status	Exclude	Include
D	Undergraduate or graduate students who assist in the instruction of courses, but have titles such as teaching assistant, teaching fellow, and the like	Exclude	Exclude
Е	Faculty on sabbatical or leave with pay	Include	Exclude
F	Faculty on leave without pay	Exclude	Exclude
G	Replacement faculty for faculty on sabbatical leave or leave with pay	Exclude	Include

Full-time instructional faculty: faculty employed on a full-time basis for instruction (including those with released time for research)

Part-time instructional faculty: Adjuncts and other instructors being paid solely for part-time classroom instruction. Also includes full-time faculty teaching less than two semesters, three quarters, two trimesters, or two four-month sessions. Employees who are not considered full-time instruction faculty but who teach one or more non-clinical credit courses may be counted as part-time faculty.

Minority faculty: includes faculty who designate themselves as Black, non-Hispanic; American Indian or Alaska Native; Asian, Native Hawaiian or other Pacific Islander, or Hispanic.

Doctorate: includes such degrees as Doctor of Philosophy, Doctor of Education, Doctor of Juridical Science, and Doctor of Public Health in any field such as arts, sciences, education, engineering, business, and public administration. Also includes terminal degrees formerly designated as "first professional," including dentistry (DDS or DMD), medicine (MD), optometry (OD), osteopathic medicine (DO), pharmacy (DPharm or BPharm), podiatric medicine (DPM), veterinary medicine (DVM), chiropractic (DC or DCM), or law (JD).

Terminal master's degree: a master's degree that is considered the highest degree in a field: example, M. Arch (in architecture) and MFA (master of fine arts in art or theater).

I-1.			Full-Time	Part-Time	Total
	Α	Total number of instructional faculty	3,369	1,292	4,661
	В	Total number who are members of minority groups	810	233	1,043
	U	Total number who are women	1,628	700	2,328
	ם	Total number who are men	1,741	592	2,333
	Е	Total number who are nonresidents (international)	174	18	192
	F	Total number with doctorate, or other terminal degree	2,800	540	3,340
	G	Total number whose highest degree is a master's but not a terminal master's			
	G		501	481	982
	Н	Total number whose highest degree is a bachelor's	49	211	260
		Total number whose highest degree is unknown or other (Note: Items f, g, h, and i			
		must sum up to item a.)	19	60	79
		Total number in stand-alone graduate/professional programs in which faculty teach			
	J	virtually only graduate-level students	26	41	67

I-2. Student to Faculty Ratio

CDS I Page 30

Common Data Set 2023-2024



Report the Fall 2023 ratio of full-time equivalent students (full-time plus 1/3 part time) to full-time equivalent instructional faculty (full time plus 1/3 part time). In the ratio calculations, exclude both faculty and students in stand-alone graduate or professional programs such as medicine, law, veterinary, dentistry, social work, business, or public health in which faculty teach virtually only graduate level students.

· Do not count undergraduate or graduate student teaching assistants as faculty.

Fall 2023 Student to Faculty ratio	18	to 1	(based on	73,074	students
		-	and	3 979	faculty)

I-3. Undergraduate Class Size

In the table below, please use the following definitions to report information about the size of classes and class sections offered in the Fall 2023 term.

Please include classes that have been moved online in response to the COVID-19 pandemic.

Class Sections: A class section is an organized course offered for credit, identified by discipline and number, meeting at a stated time or times in a classroom or similar setting, and not a subsection such as a laboratory or discussion session. Undergraduate class sections are defined as any sections in which at least one degree-seeking undergraduate student is enrolled for credit. Exclude distance learning classes and noncredit classes and individual instruction such as dissertation or thesis research, music instruction, or one-to-one readings. Exclude students in independent study, co-operative programs, internships, foreign language taped tutor sessions, practicums, and all students in one-on-one classes. Each class section should be counted only once and should not be duplicated because of course catalog cross-listings.

Class Subsections: A class subsection includes any subsection of a course, such as laboratory, recitation, and discussion subsections that are supplementary in nature and are scheduled to meet separately from the lecture portion of the course. Undergraduate subsections are defined as any subsections of courses in which degree-seeking undergraduate students enrolled for credit. As above, exclude noncredit classes and individual instruction such as dissertation or thesis research, music instruction, or one-to-one readings. Each class subsection should be counted only once and should not be duplicated because of cross-listings.

Using the above definitions, please report for each of the following class-size intervals the number of *class sections* and *class subsections* offered in Fall 2023. For example, a lecture class with 800 students who met at another time in 40 separate labs with 20 students should be counted once in the "100+" column in the class section column and 40 times under the "20-29" column of the class subsections table.

Number of Class Sections with Undergraduates Enrolled

Undergraduate Class Size (provide numbers)

	2-9	10-19	20-29	30-39	40-49	50-99	100+	Total
CLASS SECTIONS	722	1,895	1,546	726	428	656	400	6,373

	2-9	10-19	20-29	30-39	40-49	50-99	100+	Total
CLASS SUB- SECTIONS	299	530	746	134	92	140	12	1,953

CDS I Page 31



J. Disciplinary Areas of Degrees Conferred

J1 Degrees conferred between July 1, 2022 and June 30, 2023

For each of the following discipline areas, provide the percentage of diplomas/certificates, associate, and bachelor's degrees awarded. To determine the percentage, use majors, not headcount (e.g., students with one degree but a double major will be represented twice). Calculate the percentage from your institution's IPEDS Completions by using the sum of 1st and 2nd majors for each CIP code as the numerator and the sum of the Grand Total by 1st Majors and the Grand Total by 2nd major as the denominator. If you prefer, you can compute the percentages using 1st majors only.

Category	Diploma/ Certificates	Associate	Bachelor's	CIP 2020 Categories to Include
Agriculture	0.2%			01
Natural resources and conservation	4.2%		0.9%	03
Architecture			1.5%	04
Area, ethnic, and gender studies	2.9%		0.2%	05
Communication/journalism	1.0%		4.4%	09
Communication technologies			0.6%	10
Computer and information sciences	2.6%		6.7%	11
Personal and culinary services				12
Education	4.9%		4.7%	13
Engineering			9.1%	14
Engineering technologies			1.1%	15
Foreign languages, literatures, and linguistics	0.5%		0.6%	16
Family and consumer sciences	0.2%		1.1%	19
Law/legal studies	3.0%		0.5%	22
English	0.4%		1.4%	23
Liberal arts/general studies	0.3%		0.5%	24
Library science				25
Biological/life sciences	1.4%		8.4%	26
Mathematics and statistics	1.0%		1.2%	27
Military science and military technologies				28 & 29
Interdisciplinary studies	6.5%		3.2%	30
Parks and recreation	1.2%		2.2%	31
Philosophy and religious studies	1.4%		0.3%	38
Theology and religious vocations				39
Physical sciences	0.9%		1.1%	40
Science technologies			0.3%	41
Psychology			6.4%	42
Homeland Security, law enforcement, firefighting,	4.8%		2.2%	43
Public administration and social services	2.1%		1.9%	44
Social sciences	8.9%		4.9%	45
Construction trades				46
Mechanic and repair technologies				47
Precision production				48
Transportation and materials moving			0.7%	49
Visual and performing arts	0.9%		4.5%	50
Health professions and related programs	5.6%		6.9%	51
Business/marketing	45.1%		21.8%	52
History	0.1%		0.7%	54
Other				
TOTAL (should = 100%)	100%		100%	

CDS J Page 32

Common Data Set Definitions

All definitions related to the financial aid section appear at the end of the Definitions document.

Items preceded by an asterisk (*) represent definitions agreed to among publishers which do not appear on the CDS document but may be present on individual publishers' surveys.

Additional guidance for some terms, particularly those common with the IPEDS survey, may be found here:

https://surveys.nces.ed.gov/ipeds/public/glossary

*Academic advisement: Plan under which each student is assigned to a faculty member or a trained adviser, who, through regular meetings, helps the student plan and implement immediate and long-term academic and vocational goals.

Accelerated program: Completion of a college program of study in fewer than the usual number of years, most often by attending summer sessions and carrying extra courses during the regular academic term.

Admitted student: Applicant who is offered admission to a degree-granting program at your institution.

*Adult student services: Admission assistance, support, orientation, and other services expressly for adults who have started college for the first time, or who are re-entering after a lapse of a few years.

American Indian or Alaska Native: A person having origins in any of the original peoples of North and South America (including Central America) and maintaining tribal affiliation or community attachment.

Applicant (first-time, first year): An individual who has fulfilled the institution's requirements to be considered for admission (including payment or waiving of the application fee, if any) and who has been notified of one of the following actions: admission, nonadmission, placement on waiting list, or application withdrawn (by applicant or institution).

Application fee: That amount of money that an institution charges for processing a student's application for acceptance. This amount is *not* creditable toward tuition and required fees, nor is it refundable if the student is not admitted to the institution.

Asian: A person having origins in any of the original peoples of the Far East, Southeast Asia, or the Indian subcontinent, including, for example, Cambodia, China, India, Japan, Korea, Malaysia, Pakistan, the Philippine Islands, Thailand, and Vietnam.

Associate degree: An award that normally requires at least two but less than four years of full-time equivalent college work.

Bachelor's degree: An award (baccalaureate or equivalent degree, as determined by the Secretary of the U.S. Department of Education) that normally requires at least four years but *not* more than five years of full-time equivalent college-level work. This includes ALL bachelor's degrees conferred in a five-year cooperative (work-study plan) program. (A cooperative plan provides for alternate class attendance and employment in business, industry, or government; thus, it allows students to combine actual work experience with their college studies.) Also, it includes bachelor's degrees in which the normal four years of work are completed in three years.

Black or African American: A person having origins in any of the black racial groups of Africa.

Board (charges): Assume average cost for 19 meals per week or the maximum meal plan.

Books and supplies (costs): Average cost of books and supplies. Do not include unusual costs for special groups of students (e.g., engineering or art majors), unless they constitute the majority of students at your institution.

Calendar system: The method by which an institution structures most of its courses for the academic year.

Campus Ministry: Religious student organizations (denominational or nondenominational) devoted to fostering religious life on college campuses. May also refer to Campus Crusade for Christ, an interdenominational Christian organization.

*Career and placement services: A range of services, including (often) the following: coordination of visits of employers to campus; aptitude and vocational testing; interest inventories, personal counseling; help in resume writing, interviewing, launching the job search; listings for those students desiring employment and those seeking permanent positions; establishment of a permanent reference folder; career resource materials.

Carnegie units: One year of study or the equivalent in a secondary school subject.

Certificate: See Postsecondary award, certificate, or diploma.

Class rank: The relative numerical position of a student in his or her graduating class, calculated by the high school on the basis of grade-point average, whether weighted or unweighted.

College-preparatory program: Courses in academic subjects (English, history and social studies, foreign languages, mathematics, science, and the arts) that stress preparation for college or university study.

Common Application: The standard application form distributed by the National Association of Secondary School Principals for a large number of private colleges who are members of the Common Application Group.

*Community service program: Referral center for students wishing to perform volunteer work in the community or participate in volunteer activities coordinated by academic departments.

Commuter: A student who lives off campus in housing that is not owned by, operated by, or affiliated with the college. This category includes students who commute from home and students who have moved to the area to attend college.

Comprehensive transition and postsecondary program for students with intellectual disabilities: Programs designed to support postsecondary students with intellectual disabilities obtain instruction in academic, career and technical, and independent living subjects in preparation for employment.

Clock hour: A unit of measure that represents an hour of scheduled instruction given to students. Also referred to as contact hour.

Continuous basis (for program enrollment): A calendar system classification that is used by institutions that enroll students at any time during the academic year. For example, a cosmetology school or a word processing school might allow students to enroll and begin studies at various times, with no requirement that classes begin on a certain date.

Cooperative education program: A program that provides for alternate class attendance and employment in business, industry, or government.

Cooperative housing: College-owned, -operated, or -affiliated housing in which students share food and housing expenses and participate in household chores to reduce living expenses.

*Counseling service: Activities designed to assist students in making plans and decisions related to their education, career, or personal development.

Credit: Recognition of attendance or performance in an instructional activity (course or program) that can be applied by a recipient toward the requirements for a degree, diploma, certificate, or recognized postsecondary credential.

Credit course: A course that, if successfully completed, can be applied toward the number of courses required for achieving a degree, diploma, certificate, or other recognized postsecondary credential.

Credit hour: A unit of measure representing an hour (50 minutes) of instruction over a 15-week period in a semester or trimester system or a 10-week period in a quarter system. It is applied toward the total number of hours needed for completing the requirements of a degree, diploma, certificate, or recognized postsecondary credential.

Cross-registration: A system whereby students enrolled at one institution may take courses at another institution without having to apply to the second institution

Deferred admission: The practice of permitting admitted students to postpone enrollment, usually for a period of one academic term or one year.

Degree: An award conferred by a college, university, or other postsecondary education institution as official recognition for the successful completion of a program of studies.

Degree-seeking students: Students enrolled in courses for credit who are recognized by the institution as seeking a degree or recognized postsecondary credential. At the undergraduate level, this is intended to include students enrolled in vocational or occupational programs.

Differs by program (calendar system): A calendar system classification that is used by institutions that have occupational/vocational programs of varying length. These schools may enroll students at specific times depending on the program desired. For example, a school might offer a two-month program in January, March, May, September, and November; and a three-month program in January, April, and October.

Diploma: See Postsecondary award, certificate, or diploma.

Distance learning: An option for earning course credit at off-campus locations via cable television, internet, satellite classes, videotapes, correspondence courses, or other means.

Doctor's degree-research/scholarship: A Ph.D. or other doctor's degree that requires advanced work beyond the master's level, including the preparation and defense of a dissertation based on original research, or the planning and execution of an original project demonstrating substantial artistic or scholarly achievement. Some examples of this type of degree may include Ed.D., D.M.A., D.B.A., D.Sc., D.A., or D.M, and others, as designated by the awarding institution.

Doctor's degree-professional practice: A doctor's degree that is conferred upon completion of a program providing the knowledge and skills for the recognition, credential, or license required for professional practice. The degree is awarded after a period of study such that the total time to the degree, including both pre-professional and professional preparation, equals at least six full-time equivalent academic years. Some of these degrees were formerly classified as "first-professional" and may include: Chiropractic (D.C. or D.C.M.); Dentistry (D.D.S. or D.M.D.); Law (L.L.B. or J.D.); Medicine (M.D.); Optometry (O.D.); Osteopathic Medicine (D.O); Pharmacy (Pharm.D.); Podiatry (D.P.M., Pod.D., D.P.); or, Veterinary Medicine (D.V.M.), and others, as designated by the awarding institution.

Doctor's degree-other: A doctor's degree that does not meet the definition of a doctor's degree - research/scholarship or a doctor's degree - professional practice.

Double major: Program in which students may complete two undergraduate programs of study simultaneously.

Dual enrollment: A program through which high school students may enroll in college courses while still enrolled in high school. Students are not required to apply for admission to the college in order to participate.

Early action plan: An admission plan that allows students to apply and be notified of an admission decision well in advance of the regular notification dates. If admitted, the candidate is not committed to enroll; the student may reply to the offer under the college's regular reply policy.

Early admission: A policy under which students who have not completed high school are admitted and enroll full time in college, usually after completion of their junior year.

Early decision plan: A plan that permits students to apply and be notified of an admission decision (and financial aid offer if applicable) well in advance of the regular notification date. Applicants agree to accept an offer of admission and, if admitted, to withdraw their applications from other colleges. There are three possible decisions for early decision applicants: admitted, denied, or not admitted but forwarded for consideration with the regular applicant pool, without prejudice.

English as a Second Language (ESL): A course of study designed specifically for students whose native language is not English.

Exchange student program-domestic: Any arrangement between a student and a college that permits study for a semester or more at another college **in the United States** without extending the amount of time required for a degree. **See also Study abroad**.

External degree program: A program of study in which students earn credits toward a degree through independent study, college courses, proficiency examinations, and personal experience. External degree programs require minimal or no classroom attendance.

Extracurricular activities (as admission factor): Special consideration in the admissions process given for participation in both school and nonschool-related activities of interest to the college, such as clubs, hobbies, student government, athletics, performing arts, etc.

First-time student: A student attending any institution for the first time at the level enrolled. Includes students enrolled in the fall term who attended a postsecondary institution for the first time at the same level in the prior summer term. Also includes students who entered with advanced standing (college credit earned before graduation from high school).

First-time, **first-year student**: A student attending any institution for the first time at the undergraduate level. Includes students enrolled in the fall term who attended college for the first time in the prior summer term. Also includes students who entered with advanced standing (college credits earned before graduation from high school).

First-year student: A student who has completed less than the equivalent of 1 full year of undergraduate work; that is, less than 30 semester hours (in a 120-hour degree program) or less than 900 clock hours.

*New student orientation: Orientation addressing the academic, social, emotional, and intellectual issues involved in beginning college. May be a few hours or a few days in length; at some colleges, there is a fee.

Full-time student (undergraduate): A student enrolled for 12 or more semester credits, 12 or more quarter credits, or 24 or more clock hours a week each term

Geographical residence (as admission factor): Special consideration in the admission process given to students from a particular region, state, or country of residence.

Grade-point average (academic high school GPA): The sum of grade points a student has earned in secondary school divided by the number of courses taken. The most common system of assigning numbers to grades counts four points for an A, three points for a B, two points for a C, one point for a D, and no points for an E or F. Unweighted GPA's assign the same weight to each course. Weighting gives students additional points for their grades in advanced or honors courses.

Graduate student: A student who holds a bachelor's or equivalent, and is taking courses at the post-baccalaureate level.

*Health services: Free or low cost on-campus primary and preventive health care available to students.

High school diploma or recognized equivalent: A document certifying the successful completion of a prescribed secondary school program of studies, or the attainment of satisfactory scores on the Tests of General Educational Development (GED), or another state-specified examination.

Hispanic or Latino: A person of Mexican, Puerto Rican, Cuban, South or Central American, or other Spanish culture or origin, regardless of race.

Honors program: Any special program for very able students offering the opportunity for educational enrichment, independent study, acceleration, or some combination of these.

Independent study: Academic work chosen or designed by the student with the approval of the department concerned, under an instructor's supervision, and usually undertaken outside of the regular classroom structure.

In-state tuition: The tuition charged by institutions to those students who meet the state's or institution's residency requirements.

International student: See Nonresident.

International student group: Student groups that facilitate cultural dialogue, support a diverse campus, assist international students in acclimation and creating a social network.

Internship: Any short-term, supervised work experience usually related to a student's major field, for which the student earns academic credit. The work can be full- or part-time, on- or off-campus, paid or unpaid.

*Learning center: Center offering assistance through tutors, workshops, computer programs, or audiovisual equipment in reading, writing, math, and skills such as taking notes, managing time, taking tests.

*Legal services: Free or low cost legal advice for a range of issues (personal and other).

Liberal arts/career combination: Program in which a student earns undergraduate degrees in two separate fields, one in a liberal arts major and the other in a professional or specialized major, whether on campus or through cross-registration.

Living learning community: Residential programs that allow students to interact with students who share common interests. In addition to living together, students may also participate in shared courses, special events, and group service projects.

Master's degree: An award that requires the successful completion of a program of study of generally one or two full-time equivalent academic years of work beyond the bachelor's degree. Some of these degrees, such as those in Theology (M.Div., M.H.L./Rav) that were formerly classified as "first-professional", may require more than two full-time equivalent academic years of work.

Minority affiliation (as admission factor): Special consideration in the admission process for members of designated racial/ethnic minority groups.

*Minority student center: Center with programs, activities, and/or services intended to enhance the college experience of students of color.

Model United Nations: A simulation activity focusing on conflict resolution, globalization, and diplomacy. Assuming roles as foreign ambassadors and "delegates," students conduct research, engage in debate, draft resolutions, and may participate in a national Model UN conference.

Native Hawaiian or Other Pacific Islander: A person having origins in any of the original peoples of Hawaii, Guam, Samoa, or other Pacific Islands.

Nonresident: A person who is not a citizen or national of the United States and who is in this country on a visa or temporary basis and does not have the right to remain indefinitely.

*On-campus day care: Licensed day care for students' children (usually age 3 and up); usually for a fee.

Open admission: Admission policy under which virtually all secondary school graduates or students with GED equivalency diplomas are admitted without regard to academic record, test scores, or other qualifications.

Other expenses (costs): Include average costs for clothing, laundry, entertainment, medical (if not a required fee), and furnishings.

Out-of-state tuition: The tuition charged by institutions to those students who do not meet the institution's or state's residency requirements.

Part-time student (undergraduate): A student enrolled for fewer than 12 credits per semester or quarter, or fewer than 24 clock hours a week each term.

Permanent Resident or other eligible non-citizen: A person who is not a citizen or national of the United States and who has been admitted as a legal immigrant for the purpose of obtaining permanent resident status (and who holds either a registration card [Form I-551 or I-151], a Temporary Resident Card [Form I-688], or an Arrival-Departure Record [Form I-94] with a notation that conveys legal immigrant status, such as Section 207 Refugee, Section 208 Asylee, Conditional Entrant Parolee or Cuban-Haitian).

*Personal counseling: One-on-one or group counseling with trained professionals for students who want to explore personal, educational, or vocational issues.

Post-baccalaureate certificate: An award that requires completion of an organized program of study requiring 18 credit hours beyond the bachelor's; designed for persons who have completed a baccalaureate degree but do not meet the requirements of academic degrees carrying the title of master

Post-master's certificate: An award that requires completion of an organized program of study of 24 credit hours beyond the master's degree but does not meet the requirements of academic degrees at the doctoral level.

Postsecondary award, certificate, or diploma: Includes the following three IPEDS definitions for postsecondary awards, certificates, and diplomas of varying durations and credit/contact/clock hour requirements:

Less Than 1 Academic Year: Requires completion of an organized program of study at the postsecondary level (below the baccalaureate degree) in less than 1 academic year (2 semesters or 3 quarters) or in less than 900 clock hours by a student enrolled full-time.

At Least 1 But Less Than 2 Academic Years: Requires completion of an organized program of study at the postsecondary level (below the baccalaureate degree) in at least 1 but less than 2 full-time equivalent academic years, or designed for completion in at least 30 but less than 60 credit hours. or in at least 900 but less than 1.800 clock hours.

At Least 2 But Less Than 4 Academic Years: Requires completion of an organized program of study at the postsecondary level (below the baccalaureate degree) in at least 2 but less than 4 full-time equivalent academic years, or designed for completion in at least 60 but less than 120 credit hours, or in at least 1,800 but less than 3,600 clock hours.

Private institution: An educational institution controlled by a private individual(s) or by a nongovernmental agency, usually supported primarily by other than public funds, and operated by other than publicly elected or appointed officials.

Private for-profit institution: A private institution in which the individual(s) or agency in control receives compensation, other than wages, rent, or other expenses for the assumption of risk.

Private nonprofit institution: A private institution in which the individual(s) or agency in control receives no compensation, other than wages, rent, or other expenses for the assumption of risk. These include both independent nonprofit schools and those affiliated with a religious organization.

Proprietary institution: See Private for-profit institution.

Public institution: An educational institution whose programs and activities are operated by publicly elected or appointed school officials, and which is supported primarily by public funds.

Quarter calendar system: A calendar system in which the academic year consists of three sessions called quarters of about 12 weeks each. The range may be from 10 to 15 weeks. There may be an additional quarter in the summer.

Race/ethnicity: Category used to describe groups to which individuals belong, identify with, or belong in the eyes of the community. The categories do not denote scientific definitions of anthropological origins. A person may be counted in only one group.

Race/ethnicity unknown: Category used to classify students or employees whose race/ethnicity is not known and whom institutions are unable to place in one of the specified racial/ethnic categories.

Recognized Postsecondary Credential: Includes both Title IV eligible degrees, certificates, and other recognized postsecondary credentials. Any credential that is received after completion of a program that is eligible for Title IV federal student aid. Credentials that are awarded to recognize an individual's attainment of measurable technical or industry/occupational skills necessary to obtain employment or advance within an industry occupation. (Generally based on standards developed or endorsed by employers or industry associations).

Religious affiliation/commitment (as admission factor): Special consideration given in the admission process for affiliation with a certain church or faith/religion, commitment to a religious vocation, or observance of certain religious tenets/lifestyle.

*Religious counseling: One-on-one or group counseling with trained professionals for students who want to explore religious problems or issues.

*Developmental services: Instructional courses designed for students deficient in the general competencies necessary for a regular postsecondary curriculum and educational setting.

Required fees: Fixed sum charged to students for items not covered by tuition and required of such a large proportion of all students that the student who does NOT pay is the exception. Do not include application fees or optional fees such as lab fees or parking fees.

Food and housing (charges)—on campus: Assume double occupancy in institutional housing and 19 meals per week (or maximum meal plan).

Secondary school record (as admission factor): Information maintained by the secondary school that may include such things as the student's high school transcript, class rank, GPA, and teacher and counselor recommendations.

Semester calendar system: A calendar system that consists of two semesters during the academic year with about 16 weeks for each semester of instruction. There may be an additional summer session.

Student-designed major: A program of study based on individual interests, designed with the assistance of an adviser.

Study abroad: Any arrangement by which a student completes part of the college program studying in another country. Can be at a campus abroad or through a cooperative agreement with some other U.S. college or an institution of another country.

*Summer session: A summer session is shorter than a regular semester and not considered part of the academic year. It is not the third term of an institution operating on a trimester system or the fourth term of an institution operating on a quarter calendar system. The institution may have 2 or more sessions occurring in the summer months. Some schools, such as vocational and beauty schools, have year-round classes with no separate summer session.

Talent/ability (as admission factor): Special consideration given to students with demonstrated talent/abilities in areas of interest to the institution (e.g., sports, the arts, languages, etc.).

Teacher certification program: Program designed to prepare students to meet the requirements for certification as teachers in elementary, middle/junior high, and secondary schools.

Transfer applicant: An individual who has fulfilled the institution's requirements to be considered for admission (including payment or waiving of the application fee, if any) and who has previously attended another college or university and earned college-level credit.

Transfer student: A student entering the institution for the first time but known to have previously attended a postsecondary institution at the same level (e.g., undergraduate). The student may transfer with or without credit.

Transportation (costs): Assume two round trips to student's hometown per year for students in institutional housing or daily travel to and from your institution for commuter students.

Trimester calendar system: An academic year consisting of 3 terms of about 15 weeks each.

Common Data Set 2023-2024

Tuition: Amount of money charged to students for instructional services. Tuition may be charged per term, per course, or per credit.

*Tutoring: May range from one-on-one tutoring in specific subjects to tutoring in an area such as math, reading, or writing. Most tutors are college students; at some colleges, they are specially trained and certified.

Unit: a standard of measurement representing hours of academic instruction (e.g., semester credit, quarter credit, clock hour).

Undergraduate: A student enrolled in a four- or five-year bachelor's degree program, an associate degree program, or a vocational or technical program below the baccalaureate.

Undergraduate Research: Opportunities offered to undergraduate students to make original contributions in an academic discipline via the exploration of a specific research topic. Research opportunities may or may not be associated with a specific course or earn credit.

*Veteran's counseling: Helps veterans and their dependents obtain benefits for their selected program and provides certifications to the Veteran's Administration. May also provide personal counseling on the transition from the military to a civilian life.

*Visually impaired: Any person whose sight loss is not correctable and is sufficiently severe as to adversely affect educational performance.

Volunteer work (as admission factor): Special consideration given to students for activity done on a volunteer basis (e.g., tutoring, hospital care, working with the elderly or disabled) as a service to the community or the public in general.

Wait list: List of students who meet the admission requirements but will only be offered a place in the class if space becomes available.

Weekend college: A program that allows students to take a complete course of study and attend classes only on weekends.

White: A person having origins in any of the original peoples of Europe, the Middle East, or North Africa.

*Women's center: Center with programs, academic activities, and/or services intended to promote an understanding of the evolving roles of women.

Work experience (as admission factor): Special consideration given to students who have been employed prior to application, whether for relevance to major, demonstration of employment-related skills, or as explanation of student's academic and extracurricular record.

Financial Aid Definitions

External scholarships and grants: Scholarships and grants received from outside (private) sources that students bring with them (e.g., Kiwanis, National Merit scholarships). The institution may process paperwork to receive the dollars, but it has no role in determining the recipient or the dollar amount awarded.

Financial aid applicant: Any applicant who submits any one of the institutionally required financial aid applications/forms, such as the FAFSA.

Indebtedness: Aggregate dollar amount borrowed through any loan program (federal, state, subsidized, unsubsidized, private, etc.; excluding parent loans) while the student was enrolled at an institution. Student loans co-signed by a parent are assumed to be the responsibility of the student and **should** be included.

Institutional scholarships and grants: Endowed scholarships, annual gifts and tuition funded grants for which the institution determines the recipient.

Financial need: As determined by your institution using the federal methodology and/or your institution's own standards.

Need-based aid: College-funded or college-administered award from institutional, state, federal, or other sources for which a student must have financial need to qualify. This includes both institutional and non-institutional student aid (grants, jobs, and loans).

Need-based scholarship or grant aid: Scholarships and grants from institutional, state, federal, or other sources for which a student must have financial need to qualify.

Need-based self-help aid: Loans and jobs from institutional, state, federal, or other sources for which a student must demonstrate financial need to qualify.

Non-need-based scholarship or grant aid: Scholarships and grants, gifts, or merit-based aid from institutional, state, federal, or other sources (including unrestricted funds or gifts and endowment income) awarded solely on the basis of academic achievement, merit, or any other non-need-based reason. When reporting questions H1 and H2, non-need-based aid that is used to meet need should be counted as need-based aid.

Note: Suggested order of precedence for counting non-need money as need-based:

- 1. Non-need institutional grants
- 2. Non-need tuition waivers
- 3. Non-need athletic awards
- 4. Non-need federal grants
- Non-need state grants
- Non-need outside grants
- 7. Non-need student loans
- 8. Non-need parent loans9. Non-need work

Non-need-based self-help aid: Loans and jobs from institutional, state, or other sources for which a student need not demonstrate financial need to qualify.

Work study and employment: Federal and state work study aid, and any employment packaged by your institution in financial aid awards.